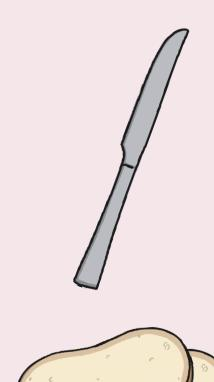
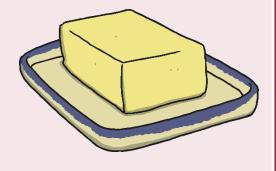
How to make a Jam Sandwich





You will need:



2 slices of bread


Butter/spread


Jam

Knife




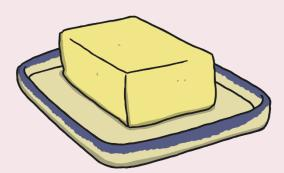
1. First, get two slices of bread.



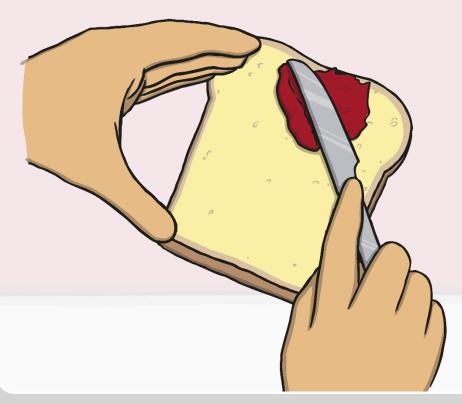


2. Next, use the knife to spread some butter onto both slices.



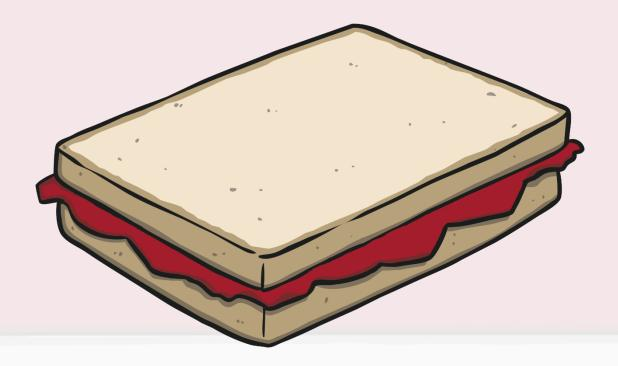


3. After that, use a knife to spread the jam on top of the butter, on one of the slices of bread.

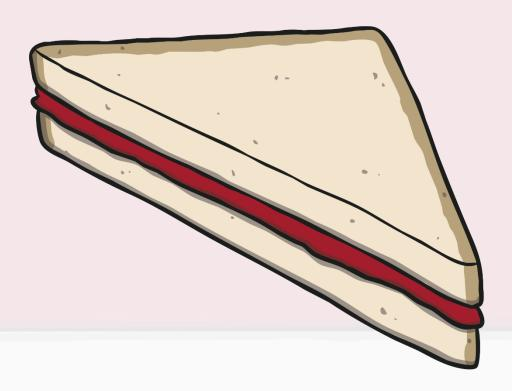




4. Then, put one slice of bread on top of the other, to make a sandwich.



5. After that, cut the sandwich in half with the knife.



6. Finally, eat it!





